

TMCO7 Antibody (C-term)

Affinity Purified Rabbit Polyclonal Antibody (Pab) Catalog # AP11022B

Specification

TMCO7 Antibody (C-term) - Product Information

Application WB, IHC-P,E **Primary Accession 09C0B7** Other Accession NP 078838.1 Reactivity Human Host **Rabbit** Clonality **Polyclonal** Isotype Rabbit IgG Calculated MW 120748 Antigen Region 904-933

TMCO7 Antibody (C-term) - Additional Information

Gene ID 79613

Other Names

Transport and Golgi organization protein 6 homolog, Transmembrane and coiled-coil domain-containing protein 7, TANGO6, KIAA1746, TMCO7

Target/Specificity

This TMCO7 antibody is generated from rabbits immunized with a KLH conjugated synthetic peptide between 904-933 amino acids from the C-terminal region of human TMCO7.

Dilution

WB~~1:1000 IHC-P~~1:50~100

Format

Purified polyclonal antibody supplied in PBS with 0.09% (W/V) sodium azide. This antibody is purified through a protein A column, followed by peptide affinity purification.

Storage

Maintain refrigerated at 2-8°C for up to 2 weeks. For long term storage store at -20°C in small aliquots to prevent freeze-thaw cycles.

Precautions

TMCO7 Antibody (C-term) is for research use only and not for use in diagnostic or therapeutic procedures.

TMCO7 Antibody (C-term) - Protein Information

Name TANGO6



Synonyms KIAA1746, TMCO7

Cellular Location

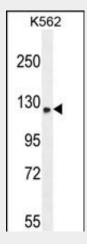
Membrane; Single-pass membrane protein

TMCO7 Antibody (C-term) - Protocols

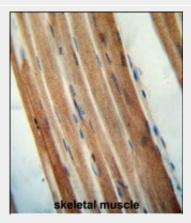
Provided below are standard protocols that you may find useful for product applications.

- Western Blot
- Blocking Peptides
- Dot Blot
- <u>Immunohistochemistry</u>
- Immunofluorescence
- <u>Immunoprecipitation</u>
- Flow Cytomety
- Cell Culture

TMCO7 Antibody (C-term) - Images

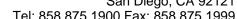


TMCO7 Antibody (C-term) (Cat. #AP11022b) western blot analysis in K562 cell line lysates (35ug/lane). This demonstrates the TMCO7 antibody detected the TMCO7 protein (arrow).



TMCO7 antibody (C-term) (Cat. #AP11022b) immunohistochemistry analysis in formalin fixed and paraffin embedded human skeletal muscle followed by peroxidase conjugation of the secondary antibody and DAB staining. This data demonstrates the use of the TMCO7 antibody (C-term) for







immunohistochemistry. Clinical relevance has not been evaluated.

TMCO7 Antibody (C-term) - References

Lasky-Su, J., et al. Am. J. Med. Genet. B Neuropsychiatr. Genet. 147B (8), 1345-1354 (2008) :