

USP14 Antibody (C-term)

Affinity Purified Rabbit Polyclonal Antibody (Pab) Catalog # AP19898b

Specification

USP14 Antibody (C-term) - Product Information

Application WB,E
Primary Accession P54578

Other Accession Q9IMA1, Q0IIF7, NP 005142.1

Reactivity Human

Predicted Bovine, Mouse

Host Rabbit
Clonality Polyclonal
Isotype Rabbit IgG
Antigen Region 355-383

USP14 Antibody (C-term) - Additional Information

Gene ID 9097

Other Names

Ubiquitin carboxyl-terminal hydrolase 14, Deubiquitinating enzyme 14, Ubiquitin thioesterase 14, Ubiquitin-specific-processing protease 14, USP14, TGT

Target/Specificity

This USP14 antibody is generated from rabbits immunized with a KLH conjugated synthetic peptide between 355-383 amino acids from the C-terminal region of human USP14.

Dilution

WB~~1:1000

Format

Purified polyclonal antibody supplied in PBS with 0.09% (W/V) sodium azide. This antibody is purified through a protein A column, followed by peptide affinity purification.

Storage

Maintain refrigerated at 2-8°C for up to 2 weeks. For long term storage store at -20°C in small aliquots to prevent freeze-thaw cycles.

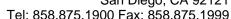
Precautions

USP14 Antibody (C-term) is for research use only and not for use in diagnostic or therapeutic procedures.

USP14 Antibody (C-term) - Protein Information

Name USP14

Synonyms TGT





Function Proteasome-associated deubiquitinase which releases ubiquitin from the proteasome targeted ubiquitinated proteins (PubMed: 35145029). Ensures the regeneration of ubiquitin at the proteasome (PubMed:18162577, PubMed:28396413). Is a reversibly associated subunit of the proteasome and a large fraction of proteasome-free protein exists within the cell (PubMed: 18162577). Required for the degradation of the chemokine receptor CXCR4 which is critical for CXCL12-induced cell chemotaxis (PubMed: 19106094). Serves also as a physiological inhibitor of endoplasmic reticulum-associated degradation (ERAD) under the non-stressed condition by inhibiting the degradation of unfolded endoplasmic reticulum proteins via interaction with ERN1 (PubMed: 19135427). Indispensable for synaptic development and function at neuromuscular junctions (NMIs) (By similarity). Plays a role in the innate immune defense against viruses by stabilizing the viral DNA sensor CGAS and thus inhibiting its autophagic degradation (PubMed: 27666593). Inhibits OPTN-mediated selective autophagic degradation of KDM4D and thereby negatively regulates H3K9me2 and H3K9me3 (PubMed: 35145029).

Cellular Location

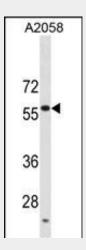
Cytoplasm. Cell membrane; Peripheral membrane protein

USP14 Antibody (C-term) - Protocols

Provided below are standard protocols that you may find useful for product applications.

- Western Blot
- Blocking Peptides
- Dot Blot
- Immunohistochemistry
- <u>Immunofluorescence</u>
- Immunoprecipitation
- Flow Cytomety
- Cell Culture

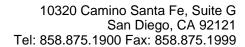
USP14 Antibody (C-term) - Images



USP14 Antibody (C-term) (Cat. #AP19898b) western blot analysis in A2058 cell line lysates (35ug/lane). This demonstrates the USP14 antibody detected the USP14 protein (arrow).

USP14 Antibody (C-term) - Background

This gene encodes a member of the ubiquitin-specific processing (UBP) family of proteases that is a deubiquitinating enzyme (DUB) with His and Cys domains. This protein is located in





the cytoplasm and cleaves the ubiquitin moiety from ubiquitin-fused precursors and ubiquitinylated proteins. Mice with a mutation that results in reduced expression of the ortholog of this protein are retarded for growth, develop severe tremors by 2 to 3 weeks of age followed by hindlimb paralysis and death by 6 to 10 weeks of age. Alternate transcriptional splice variants, encoding different isoforms, have been characterized.

USP14 Antibody (C-term) - References

Davila, S., et al. Genes Immun. 11(3):232-238(2010) Chen, P.C., et al. J. Neurosci. 29(35):10909-10919(2009) Mines, M.A., et al. J. Biol. Chem. 284(9):5742-5752(2009) Nagai, A., et al. Biochem. Biophys. Res. Commun. 379(4):995-1000(2009) Koulich, E., et al. Mol. Biol. Cell 19(3):1072-1082(2008) USP14 Antibody (C-term) - Citations

- A new gold(I) complex-Au(PPh)PT is a deubiquitinase inhibitor and inhibits tumor growth.
- <u>Ubiquitin-specific protease-14 reduces cellular aggregates and protects against mutant huntingtin-induced cell degeneration: involvement of the proteasome and ER stress-activated kinase IRE1α.</u>