

COIL Antibody (monoclonal) (M05A)

Mouse monoclonal antibody raised against a partial recombinant COIL. Catalog # AT1581a

Specification

COIL Antibody (monoclonal) (M05A) - Product Information

Application WB **Primary Accession** P38432 Other Accession NM 004645 Reactivity Human, Mouse Host mouse Clonality **Monoclonal** Isotype IgM Kappa Calculated MW 62608

COIL Antibody (monoclonal) (M05A) - Additional Information

Gene ID 8161

Other Names

Coilin, p80-coilin, COIL, CLN80

Target/Specificity

COIL (NP_004636, 477 a.a. \sim 575 a.a) partial recombinant protein with GST tag. MW of the GST tag alone is 26 KDa.

Dilution

WB~~1:500~1000

Format

Clear, colorless solution in phosphate buffered saline, pH 7.2.

Storage

Store at -20°C or lower. Aliquot to avoid repeated freezing and thawing.

Precautions

COIL Antibody (monoclonal) (M05A) is for research use only and not for use in diagnostic or therapeutic procedures.

COIL Antibody (monoclonal) (M05A) - Protocols

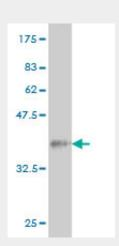
Provided below are standard protocols that you may find useful for product applications.

- Western Blot
- Blocking Peptides
- Dot Blot
- Immunohistochemistry

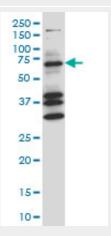


- Immunofluorescence
- Immunoprecipitation
- Flow Cytomety
- Cell Culture

COIL Antibody (monoclonal) (M05A) - Images



Antibody Reactive Against Recombinant Protein. Western Blot detection against Immunogen (36.63 KDa).



COIL monoclonal antibody (M05A), clone 4B8 Western Blot analysis of COIL expression in NIH/3T3 ((Cat # AT1581a)

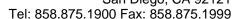
COIL Antibody (monoclonal) (M05A) - Background

The protein encoded by this gene is an integral component of Cajal bodies (also called coiled bodies). Cajal bodies are nuclear suborganelles of varying number and composition that are involved in the post-transcriptional modification of small nuclear and small nucleolar RNAs. The N-terminus of the coilin protein directs its self-oligomerization while the C-terminus influences the number of nuclear bodies assembled per cell. Differential methylation and phosphorylation of coilin likely influences its localization among nuclear bodies and the composition and assembly of Cajal bodies. This gene has pseudogenes on chromosome 4 and chromosome 14.

COIL Antibody (monoclonal) (M05A) - References

The role of height-associated loci identified in genome wide association studies in the determination of pediatric stature. Zhao J, et al. BMC Med Genet, 2010 Jun 14. PMID 20546612. Coilin phosphorylation mediates interaction with SMN and SmB'. Toyota CG, et al.







Chromosoma, 2010 Apr. PMID 19997741. Cajal-body formation correlates with differential coilin phosphorylation in primary and transformed cell lines. Hearst SM, et al. J Cell Sci, 2009 Jun 1. PMID 19435804.FLASH and NPAT positive but not Coilin positive Cajal Bodies correlate with cell ploidy. Bongiorno-Borbone L, et al. Cell Cycle, 2008 Aug. PMID 18677100.UbcH6 interacts with and ubiquitinates the SCA1 gene product ataxin-1. Hong S, et al. Biochem Biophys Res Commun, 2008 Jun 27. PMID 18439907.